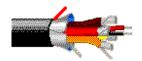
Detailed Specifications & Technical Data

ENGLISH MEASUREMENT VERSION



1816R Multi-Conductor - CMR Rated Cable





Description:

22 AWG stranded (7x30) TC conductor, polyolefin insulation, individually shielded with bonded Beldfoil®, numbered/color-coded PVC jackets, jackets and shields are bonded so both strip simultaneously, overall black PVC jacket and nylon rip cord.

Physical Characteristics (Overall)

Conductor

AWG:

# Pairs	AWG	Stranding	Conductor Material	Dia. (in.)
6	22	7x30	TC - Tinned Copper	.030

Insulation

Insulation Material:

Insulation Material	Dia. (in.)
PO - Polyolefin	.050

Inner Shield

Inner Shield Material:

Inner Shield Trade Name		Type	Inner Shield Material	Coverage (%)
	Beldfoil®	Tape	Aluminum Foil-Polyester Tape	100

Inner Shield Drain Wire AWG:

AWG 22

Inner Shield Drain Wire Stranding: 7x30

Inner Shield Drain Wire Conductor Material: TC - Tinned Copper

Inner Jacket

Inner Jacket Material:

Inner Jacket Material	Nom. Dia. (in.)
PVC - Polyvinyl Chloride	.133

Outer Shield

Outer Shield Material:

Outer Shield Trade Name	Type	Outer Shield Material	Coverage (%)	
Beldfoil®	Таре	Aluminum Foil-Polyester Tape	100	

Outer Shield Drain Wire AWG:

AWG	Stranding	Drain Wire Conductor Material			
18	19x30	TC - Tinned Copper			

Outer Jacket

Outer Jacket Material:

Outer Jacket Material
PVC - Polyvinyl Chloride

Outer Jacket Ripcord: Yes

Overall Cabling

Overall Cabling Color Code Chart:



Detailed Specifications & Technical Data





1816R Multi-Conductor - CMR Rated Cable

2	Red
3	Orange
4	Yellow
5	Green
6	Blue

Overall Nominal Diameter: 0.462 in.

Pair

Pair Color Code Chart:

Color Red & Black

Pair Lay Length & Direction:

Lay Length (in.) Twists/ft. (twist/ft) 8.000

Mechanical Characteristics (Overall)

Operating Temperature Range:	-20°C To +60°C
Bulk Cable Weight:	111 lbs/1000 ft.
Max. Recommended Pulling Tension:	188.500 lbs.
Min. Bend Radius (Install)/Minor Axis:	4.600 in.

Applicable Specifications and Agency Compliance (Overall)

Applicable Standards & Environmental Programs

NEC/(UL) Specification:	CMR
CEC/C(UL) Specification:	CMG
EU CE Mark:	Yes
EU Directive 2000/53/EC (ELV):	Yes
EU Directive 2002/95/EC (RoHS):	Yes
EU RoHS Compliance Date (mm/dd/yyyy):	01/01/2004
EU Directive 2002/96/EC (WEEE):	Yes
EU Directive 2003/11/EC (BFR):	Yes
CA Prop 65 (CJ for Wire & Cable):	Yes
MII Order #39 (China RoHS):	Yes
ame Test	

Fla

UL Flame Test: UL1666 Riser **CSA Flame Test:** FT4

Plenum/Non-Plenum

Plenum (Y/N): No

Electrical Characteristics (Overall)

Nom. Characteristic Impedance:

Impedance (Ohm)

Nom. Inductance:

Inductance (µH/ft)

Nom. Capacitance Conductor to Conductor:

Capacitance (pF/ft)

Nom. Capacitance Cond. to Other Conductor & Shield:

Detailed Specifications & Technical Data






1816R Multi-Conductor - CMR Rated Cable

Capacitance	(pF/ft)
56	


Nominal Velocity of Propagation:



Nom. Conductor DC Resistance:



Nominal Outer Shield DC Resistance:



Ind. Pair Nominal Shield DC Resistance @ 20

14.100 Ohm/1000 ft

Deg. C:

Max. Operating Voltage - UL:

Voltage 300 V RMS

Max. Recommended Current:

Current 1.45 Amps per conductor @ 25°C

Notes (Overall)

Notes: Pair jackets and shields are bonded so both strip simultaneously with automatic stripping equipment. Beldfoil® provides high reliability with ease of termination.

Put Ups and Colors:

Item #	Putup	Ship Weight	Color	Notes	Item Desc
1816R 0101000	1,000 FT	131.000 LB	BLACK	С	6 #22 FS PR PVC FS PVC
1816R 010500	500 FT	65.000 LB	BLACK	С	6 #22 FS PR PVC FS PVC

Notes:

C = CRATE REEL PUT-UP.

Analog Multi-Pair Snake Cable

CMR Rated Cables Individually Shielded and Jacketed Twisted Pairs



Individually Shielded and Jacketed Pairs

NEC: CMR (CEC: CMG FT4)

Product Description

22 AWG stranded (7x30) tinned copper conductor. Polyolefin insulation. Twisted pairs individual bonded Beldfoil® shield and have numbered and color-coded PVC jackets (see Chart 7 in Technical Information Section for colors). Jackets and shields are bonded so both strip simultaneously. Overall Beldfoil shield plus overall Black PVC jacket and nylon rip cord.

Color Code: Red, Black.

Specifications

Nominal OD — Conductor	.030" (.76mm)
Nominal OD — Insulation	.050" (1.27mm)
Drain Wire	
Individual Pairs	22 AWG
Overall: 1814R	22 AWG
Overall: 1815R – 1823R	18 AWG
Inner Pair Jacket OD	.133" (3.38mm)
Approvals	
NEC	CMR
CEC	CMG FT4
Nominal DCR	
Conductor	14.8Ω/M' (52.5Ω/km)
Shield (Inner Pair)	$14.1\Omega/M'$ (46.3 Ω/km)
Voltage Rating	300V RMS
Temperature Rating	60°C
Nominal Impedance	50Ω
Nominal Velocity of Propagation	66%
Nominal Capacitance	
Between Conductors	31 pF/Ft. (102 pF/m)
Between Conductor/Shield*	56 pF/Ft. (184 pF/m)

DCR = DC Resistance

^{*}Capacitance between one conductor and other conductors connected to shield.



	Part No.	No. of Pairs	Standard Lengths		Standard Unit Weight		Nominal OD	
			Ft.	m	Lbs.	kg	Inch	mm

CMR	Rated	Twisted	Pairs	NEC: CMR	(CEC:	CMG	FT4)
------------	-------	----------------	--------------	----------	-------	-----	------

CWIN Hat	eu iv	isteu Pa	airs NL	C. CIVIN	(CLC. C	JIVIG I I	4)
22 AWG							
1814R	2	500 1000	152.4 304.8	30.0 59.0	13.6 26.8	.330	8.38
1815R	4	500 1000	152.4 304.8	45.0 91.0	20.4 41.3	.384	9.74
1816R	6	500 1000	152.4 304.8	65.0 131.0	29.5 59.6	.462	11.73
1817R	8	500 1000	152.4 304.8	80.0 152.0	36.3 68.9	.503	12.78
1818R	12	500 1000	152.4 304.8	121.0 241.0	54.9 109.3	.638	16.21
1819R	16	500 1000	152.4 304.8	180.0 364.0	81.6 165.0	.776	19.71
1820R	20	500 1000	152.4 304.8	216.0 442.0	98.0 200.1	.865	21.97
1821R	24	500 1000	152.4 304.8	263.5 518.0	119.5 235.0	.969	24.61
1822R	26	500 1000	152.4 304.8	280.5 552.0	127.2 250.4	.989	25.12
1823R	32	500 1000	152.4 304.8	335.5 692.0	152.2 313.9	1.072	27.23

Length may vary -10% to +0% from length shown.

